SWZ-11412417-08-4B

WR-08

flanges.

110 to 120 GHz Short Slot 90 Degree Hybrid Coupler,

SWZ-11412417-08-4B is is a F band, short slot 90 degree hybrid coupler that delivers a 3 dB nominal coupling level and 20 dB typical isolation from 110 to 120 GHz. Across the operation frequency band, the coupler can achieve the magnitude imbalance within ±1.5 dB, and the phase imbalance within ±5 degrees. The interfaces of the coupler are WR-08 waveguides with UG-387/U-M anti-cocking

P2

P3

P1

- **Testing & Measurement** •

Electrical Specifications:

Parameter	Minimum	Typical	Maximum
Frequency	110 GHz		120 GHz
Insertion Loss**		1.5 dB	
Return Loss		20 dB	
Coupling*		3 dB	
Isolation		20 dB	
Amplitude Imbalance*		±1.5 dB	
Phase Difference between Through and Coupling Ports		90°	
Phase Imbalance*		±5°	
Specification Temperature		+25 °C	
Operating Temperature	-40 °C		+85 °C

**Insertion loss specification does not include loss due to coupling. However, plotted data includes coupling loss.

*The definition of the insertion loss, coupling, amplitude imbalance and phase imbalance is shown below:

Insertion Loss = -10 log10 [(P2+P3)/P1]

Coupling Value = -10 log10 [P3/P1]

Amplitude Imbalance = -10 log10 [P3/P2]

Phase Imbalance = \angle [P3/P1]- \angle [P2/P1]

±5 GHz Bandwidth

FEATURES

ECCN EAR99

- Low Insertion Loss
- Low Amplitude and Phase Imbalance

APPLICATIONS

- Instrumentation
- Sub-assemblies



ERAWANT

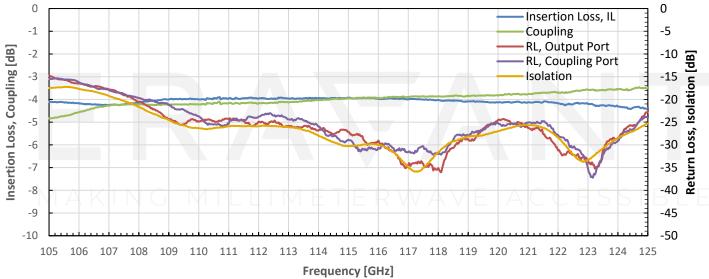
SWZ-11412417-08-4B

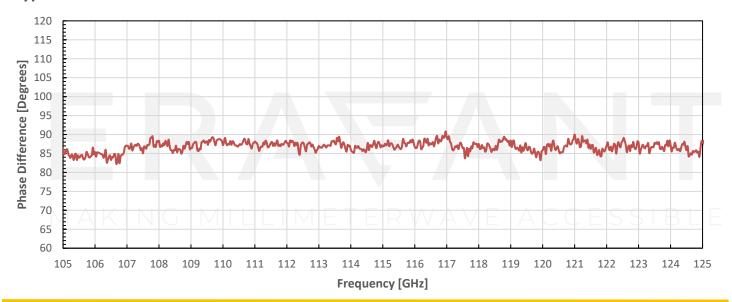
ERA\ANT

Mechanical Specifications:

Item	Specification	
RF Ports	WR- 08 Waveguide	
Flange	UG-387/U-M Anti-Cocking Flange	
Material	Brass	
Finish	Gold Plated	
Weight	4.8 Oz	
Outline	WZ-FB-A	

Typical Performance vs. Frequency

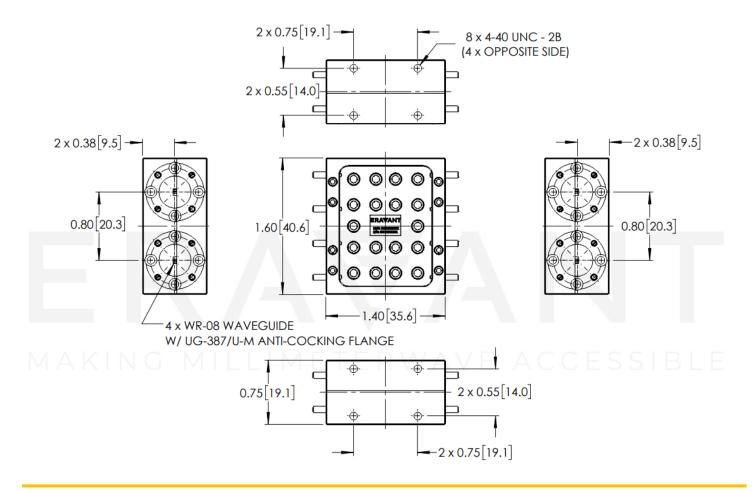




Typical Phase Difference

SWZ-11412417-08-4B

Mechanical Outline: Unless otherwise specified, all dimensions are in inches [millimeters])



NOTE:

- On condition that test data is provided, it is collected from a sample lot. Actual data may vary slightly from unit t unit. All testing is performed under +25°C room temperature.
- On condition that simulated test data is provided, actual measured data may slightly vary.
- Eravant reserves the right to change the information presented without notice.

CAUTION:

• Any foreign objects in the waveguide will degrade performance and/or damage the device.

MAKING MILLIMETERWAVE ACCESSIBLE