


Waveguide Bandpass Filter, V Band, 47 to 57 GHz

Description:

Model SWF-52310350-15-B1 is a V band waveguide bandpass filter with a passband frequency of 47 to 57 GHz and rejection frequencies from DC to 44 GHz and 62 to 85 GHz. The nominal insertion loss of the bandpass filter is 2.5 dB and the typical rejection is 40 dB. Since both low end and high end cut off frequencies can be selected by modifying the design, custom designs are available under different model numbers.



Features:

- Low Cost
- Low Insertion Loss
- High Rejection

Applications:

- IEEE 802.11ad WiGig Systems
- Communication Systems
- Radar Systems
- Sub-assemblies

Electrical Specifications:

Parameter	Minimum	Typical	Maximum
Passband Frequency	47 GHz		57 GHz
Passband Insertion Loss		2.5 dB	
Passband Ripple		±0.5 dB	
Rejection Frequency, Low Side	DC		44 GHz
Rejection Frequency, High Side	62 GHz		85 GHz
Rejection		40 dB	
Passband VSWR		1.5:1	
Specification Temperature		+25°C	19
Operating Temperature	-40°C	//	+85°C

Mechanical Specifications:

Item	Specification	
Waveguide Port	WR-15 Waveguide with UG-385/U Flange	
Material	Brass	
Finish	Gold Plated	
Weight	3.6 Oz	
Size	2.00" (L) X 0.75" (W) X 0.75" (W)	
Outline	WF-BV-L1	

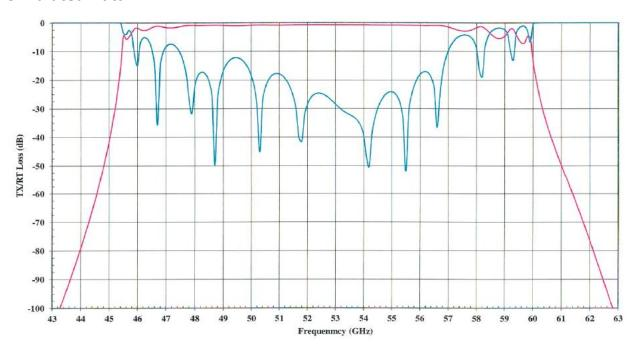


www.sagemillimeter.com | 3043 Kashiwa Street, Torrance, CA 90505 Phone: 424-757-0168 | Fax: 424-757-0188 | Email: sales@sagemillimeter.com

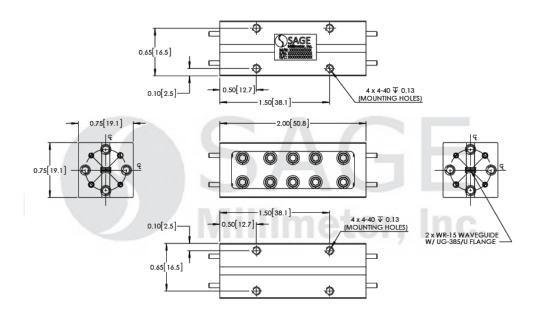
.0

Waveguide Bandpass Filter, V Band, 47 to 57 GHz

Simulated Data



Mechanical Outline: (Unless otherwise specified, all dimensions are in inches [millimeters])



Note:

- All data presented is simulated. Actual data may vary, slightly.
- SAGE Millimeter, Inc. reserves the right to change the information presented without notice.

Caution:

Any foreign objects in the waveguide will degrade performance and/or damage the device.



www.sagemillimeter.com | 3043 Kashiwa Street, Torrance, CA 90505 Phone: 424-757-0168 | Fax: 424-757-0188 | Email: sales@sagemillimeter.com