SWF-12402340-08-B1-2

Waveguide Bandpass Filter, F Band, 121 to 123 GHz

SWF-12402340-08-B1-2 is an F band waveguide bandpass filter with a passband frequency of 121 to 123 GHz and rejection frequencies from DC to 113 GHz and 131 to 140 GHz. The nominal insertion loss of the bandpass filter is 2.5 dB and the typical rejection is 40 dB. Since both low end and high end cut off frequencies can be selected by modifying the design, custom designs are available under different model numbers.

Electrical Specifications:

Parameter	Minimum	Typical	Maximum
Passband Frequency Range	121 GHz		123 GHz
Passband Insertion Loss		2.5 dB	
Rejection Frequency, Low Side	DC		113 GHz
Rejection Frequency, High Side	131 GHz		140 GHz
Rejection		40 dB	
Passband Return Loss		14 dB	
Specification Temperature		+25°C	
Operating Temperature	-40°C		+85°C

Mechanical Specifications:

Copyright © 2023 by Eravant

Item	Specification		
Waveguide	WR-08 Waveguide with UG-387/U-M Anti-Cocking Flange		
Material	Aluminum		
Finish	Gold Plated		
Weight	0.4 Oz		
Outline	WF-BF-A		

ECCN EAR99

FEATURES

- Low Cost
- Low Insertion Loss
- **High Rejection**

APPLICATIONS

- **Communication Systems** ٠
- Radar Systems
- Sub-assemblies

SUPPLEMENTAL DETAILS

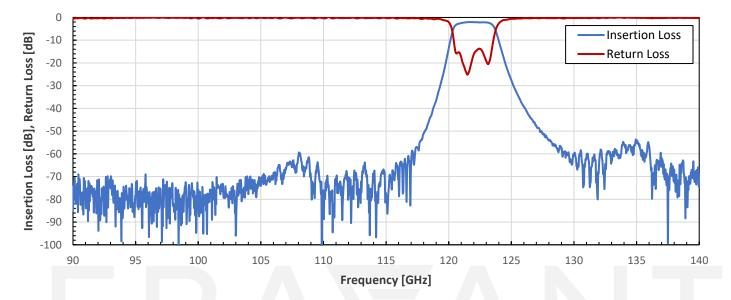


ERAWANT

SWF-12402340-08-B1-2

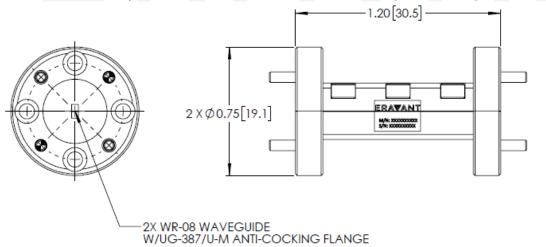
ERA\ANT

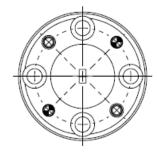
Typical Rejection vs. Frequency



Mechanical Outline:

Unless otherwise specified, all dimensions are in inches [millimeters]





NOTE:

- On condition that test data is provided it is collected from a sample lot. Actual data may vary slightly from unit to unit. All testing is performed under +25 °C room temperature.
- On condition that simulated test data is provided, actual measured data may slightly vary.
- Eravant reserves the right to change the information presented without notice.

CAUTION:

• If a waveguide is present, any foreign objects in the waveguide will cause performance degradation and may damage or destroy the unit.