

W-Band Waveguide Dual-Directional Coupler, 40 dB

SWD-4040H-10-DB is a W-band, four-port waveguide dual-directional coupler that delivers a 40 dB nominal coupling level and 40 dB typical directivity across the full waveguide band from 75 to 110 GHz. The dual-directional coupler uses a traditional multi-hole and split block design to achieve a flat coupling level, high directivity, and low insertion loss. The waveguide interface of the coupler is WR-10 waveguides with UG-387/U-M anti-cocking flanges. Other coupling levels including custom coupling levels and asymmetrical forward/reverse coupling levels are available under different model numbers.

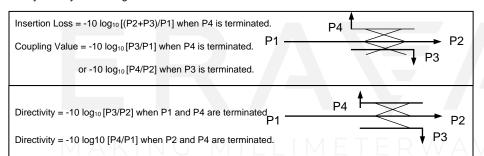


Electrical Specifications:

Parameter	Minimum	Typical	Maximum
Frequency Range	75 GHz		110 GHz
Insertion Loss*		1.8 dB	
Coupling*		40 dB	
Directivity*		40 dB	
Main Line Return Loss		25 dB	
Coupling Port Return Loss		25 dB	
Specification Temperature		+25°C	
Operating Temperature	-40°C		+85°C

^{*}The definition of the insertion loss, coupling and directivity is shown as following. The required termination on the waveguide port is 30 dB or better for accurate measurement.

^{**}The actual directivity and return loss are higher than shown due to the limitations of the network analyzer's dynamic range.



ECCN

EAR99

FEATURES

- Full Band Coverage
- · Low Insertion Loss
- · High Directivity
- Flat Coupling Level Across the Band

APPLICATIONS

- Test Labs
- Instrumentations
- · Sub-assemblies

SUPPLEMENTAL DETAILS



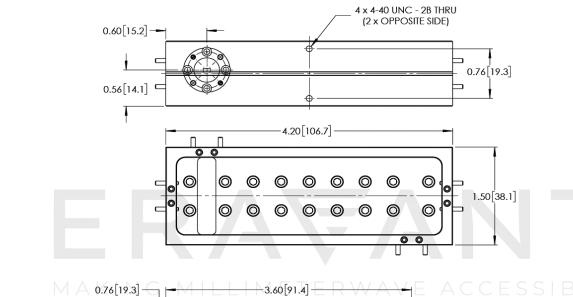
^{*}Performance may be reduced at band edges.

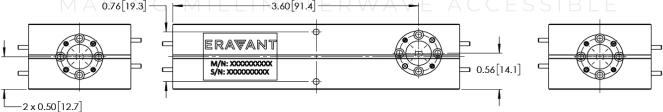


Mechanical Specifications:

Item	Specification
Waveguide Ports	WR-10 Waveguide with UG-387/U-M Anti-Cocking Flange
Material	Brass
Finish	Gold Plated
Weight	1.1 lbs.
Outline	WD-DB-W-A

Mechanical Outline: (Unless otherwise specified, all dimensions are in inches [millimeters])





NOTE:

- On condition that test data is provided, it is collected from a sample lot. Actual data may vary slightly from unit to unit. All testing is performed under +25°C room temperature.
- On condition that simulated test data is provided, actual measured data may slightly vary.
- Eravant reserves the right to change the information presented without notice.

CAUTION:

• If a waveguide is present, any foreign objects in the waveguide will cause performance degradation and may damage or destroy the unit.