

WR-34 Waveguide Dual-Directional Coupler, 30 dB

Description:

Model SWD-3040H-34-DB is a WR-34, four-port waveguide dual-directional coupler that delivers a 30 dB nominal coupling level and 40 dB typical directivity across the full waveguide band from 22 to 33 GHz. The dual-directional coupler uses a traditional multi-hole and split block design to achieve a flat coupling level, high directivity, and low insertion loss. The waveguide interface of the



coupler is WR-34 waveguides with UG-1530/U flanges. Other coupling levels including custom coupling levels and asymmetrical forward/reverse coupling levels are available under different model numbers.

Features:

- Full Band Operation
- Low Insertion Loss
- High Directivity
- Flat Coupling Level Across the Band

Applications:

- Test Labs
- Instrumentations
- Sub-assemblies

Electrical Specifications:

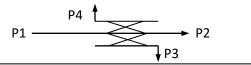
Parameter	Minimum	Typical	Maximum
Frequency	22 GHz		33 GHz
Insertion Loss*		0.6 dB	
Coupling*		30 dB	
Directivity*		40 dB	
Main Line Return Loss		25 dB	
Coupling Port Return Loss		25 dB	
Specification Temperature		+25 °C	
Operating Temperature	-40 °C		+85 °C

^{*}The definition of the insertion loss, coupling and directivity is shown as following. The required termination on the waveguide port is 30 dB or better for accurate measurement.

Insertion Loss = -10 \log_{10} [(P2+P3)/P1] when P4 is terminated.

Coupling Value = -10 \log_{10} [P3/P1] when P4 is terminated.

or -10 \log_{10} [P4/P2] when P3 is terminated.



Directivity = $-10 \log_{10} [P3/P2]$ when P1 and P4 are terminated.

Directivity = $-10 \log_{10} [P4/P1]$ when P2 and P4 are terminated.

P1 P2 P2



www.eravant.com | 501 Amapola Ave, Torrance, CA 90501 Phone: 424-757-0168 | Fax: 424-757-0188 | Email: support@eravant.com

^{*} The actual directivity and return loss are higher than shown due to the limitations of the network analyzer's dynamic range.

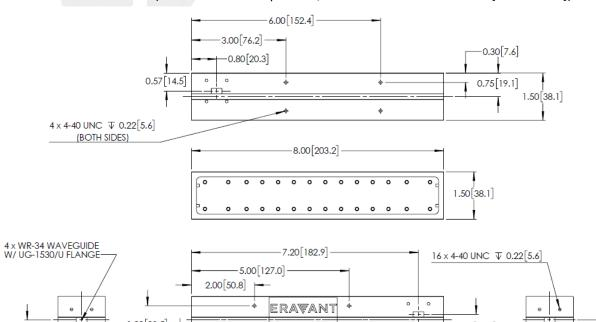


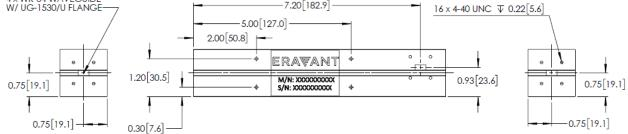
WR-34 Waveguide Dual-Directional Coupler, 30 dB

Mechanical Specifications:

Item	Specification	
Waveguide Ports	WR-34 Waveguide with UG-1530/U Flange	
Material	Brass	
Finish	Gold Plated	
Weight	2.7 lbs.	
Outline	WD-DB-3	

Mechanical Outline: (Unless otherwise specified, all dimensions are in inches [millimeters])





Note:

Eravant reserves the right to change the information presented without notice.

Caution:

Any foreign objects in the waveguide will cause performance degradation and possible device damage.



www.eravant.com | 501 Amapola Ave, Torrance, CA 90501 Phone: 424-757-0168 | Fax: 424-757-0188 | Email: support@eravant.com