STE-KF412-S1

E-Band X4 Frequency Extender, +16 dBm Output Power

Description:

Model STE-KF412-S1 is a high ouput power E-Band X4 frequency extender that uses an input frequency range of 15 to 22.5 GHz at +5 dBm along with harmonic generation and filtering to produce a 60 to 90 GHz RF signal. The extender features an adjustable attenuator to for output power control. The extender is designed and manufactured as a bench top unit to extend the low frequency synthesizer or sweeper without losing all of the functionalities and features.



The extender also features adjustable legs, which can also be removed, to allow for an easy test set up.

Features:

- Full Waveguide Band Operation
- Low Harmonic Emission
- 30 dB Dynamic Range

Applications:

- Test Lab
- Network Analyzer Systems
- Antenna Range

Parameter	Minimum	Typical	Maximum
Output Frequency	60 GHz		90 GHz
Input Frequency	15 GHz		22.5 GHz
Output Power (No Attenuation)		+16 dBm	
Dynamic Range		30 dB	
Input Power		+5 dBm	+20 dBm
Input Return Loss		10 dB	
Output Return Loss		10 dB	
Harmonic Suppression	. / \	30 dBc	
Spurious Suppression		60 dBc	
Power Supply @ +12V _{DC}	100 V _{AC}		240 V _{AC}
Specification Temperature		+25 °C	
Operation Temperature	0 °C		+50 °C

Mechanical Specifications:

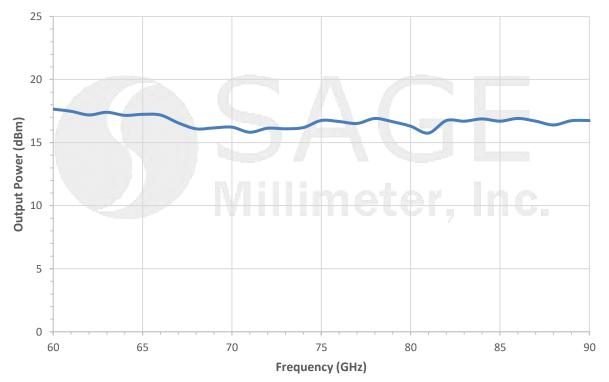
Item	Parameter	
Input Port	K (F)	
Output Port	WR-12 Waveguide with UG-387/U Flange	
DC Bias	2.5 mm DC Jack (AC-to-DC power converter included)	
DC Bias Switch	Off-On Latching Switch with Indicator Light	
Finish	Black Anodized	
Weight	2.3 lbs	
Size	4.89" (W) x 5.00" (L) x 1.90" (H)	
Outline	TE-E-A-2	



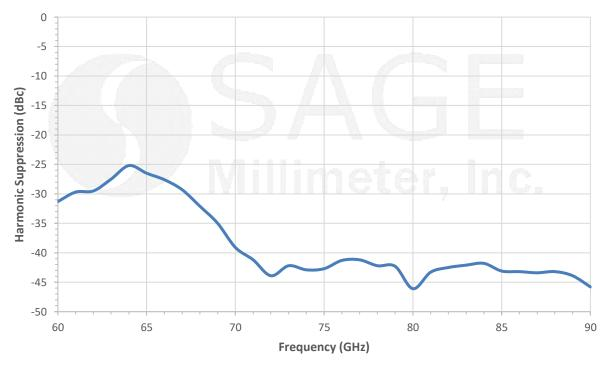
www.eravant.com | 501 Amapola Avenue, Torrance, CA 90501 Phone: 424-757-0168 | Fax: 424-757-0188 | Email: sales@eravant.com

E-Band X4 Frequency Extender, +16 dBm Output Power

Typical Output Power vs. Frequency



Typical Harmonic Suppression vs. Frequency

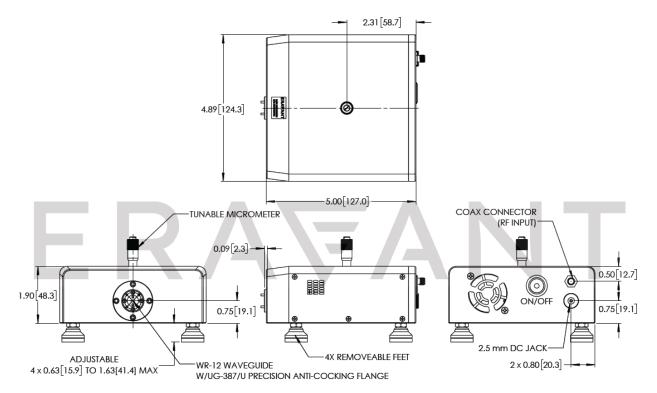


(ARA) ESD

www.eravant.com | 501 Amapola Avenue, Torrance, CA 90501 Phone: 424-757-0168 | Fax: 424-757-0188 | Email: sales@eravant.com **STE-KF412-S1**

E-Band X4 Frequency Extender, +16 dBm Output Power

Mechanical Outline: (Unless otherwise specified, all dimensions are in inches [millimeters])



Note:

- All data presented is collected from a sample lot. Actual data may vary unit to unit.
- All testing was performed under +25 °C case temperature.
- Eravant reserves the right to change the information presented without notice.

Caution:

- Exceeding absolute maximum ratings of the device will damage the device.
- Proper torque, 8.0 ± 0.15 inch-pounds (0.90 ± 0.02 Nm), should be applied. Eravant torque wrench, model SCH-08008-S1, is highly recommended.
- Any foreign objects in the waveguide will cause performance degradation and may damage the device.



www.eravant.com | 501 Amapola Avenue, Torrance, CA 90501 Phone: 424-757-0168 | Fax: 424-757-0188 | Email: sales@eravant.com