

### **Description:**

Model STE-KF406-00-S1 is a D-Band X4 frequency extender that uses an input frequency range of 27.5 to 42.5 GHz at +5 dBm along with harmonic generation and filtering to produce a 110 to 170 GHz RF signal at -3 dBm. The extender is designed and manufactured as a bench top unit to extend the low frequency synthesizer or sweeper without losing all of the functionalities and features. The extender also features adjustable legs to allow for an easy test set up.



### **Features:**

- Full Waveguide Band Operation
- X4 Frequency Extension
- Low Harmonic Emission

# **Applications:**

- Test Lab
- Network Analyzer Systems
- Automatic Test Set
- Antenna Range

### **Electrical Specifications:**

Parameter	Minimum	Typical	Maximum
Output Frequency Range	110 GHz		170 GHz
Input Frequency Range	27.5 GHz		42.5 GHz
Output Power		-3 dBm	
Input Power	+0 dBm	+5 dBm	+10 dBm
Input Return Loss	(	10 dB	
Output Return Loss		15 dB	
Harmonic Suppression		20 dB	
Spurious Suppression		60 dB	
Voltage Input	+8 V	+12V/450mA	+15 V
Specification Temperature	Millina	+25 °C	10.0
Operation Temperature	0 °C	CLCI, I	+50 °C

# **Mechanical Specifications:**

Item	Specification	
Input Port	K (F)	
Output Port	WR-06 Waveguide with UG-387/U-M Flange	
DC Bias	2.5 mm DC Jack (AC-to-DC power converter included)	
DC Bias Switch	On-Off Rocker Switch with Indicator Light	
Finish	Black Anodized	
Weight	2 lb	
Size	6.15" (W) x 6.89" (L) x 3.20" (H)	
Outline	TE-D	



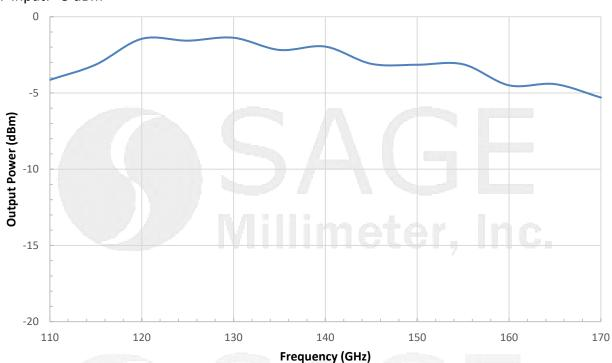
www.sagemillimeter.com | 3043 Kashiwa Street, Torrance, CA 90505 Phone: 424-757-0168 | Fax: 424-757-0188 | Email: sales@sagemillimeter.com

# **D-Band X4 Frequency Extender**

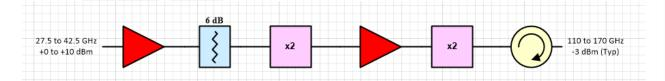
### **Test Data:**

## **Typical Output Power vs. Frequency**

Bias: +12V / 455mA RF Input: +5 dBm



## **Block Diagram:**

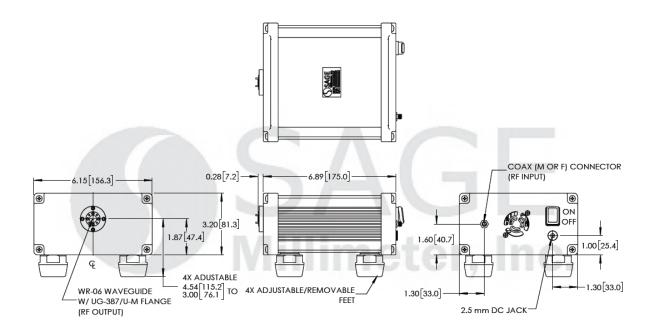




www.sagemillimeter.com | 3043 Kashiwa Street, Torrance, CA 90505 Phone: 424-757-0168 | Fax: 424-757-0188 | Email: sales@sagemillimeter.com



Mechanical Outline: (Unless otherwise specified, all dimensions are in inches[millimeters])



#### Note:

- All data presented is collected from a sample lot. Actual data may vary unit to unit, slightly.
- All testing was performed under +25°C case temperature.
- SAGE Millimeter, Inc. reserves the right to change the information presented without notice.

#### **Caution:**

- Exceeding absolute maximum ratings of the device will damage the device.
- Proper torque, 8.0 ± 0.15 inch-pounds (0.92 ± 0.05 Nm), should be applied. **SAGE Millimeter** torque wrench, model SCH-08008-S1, is highly recommended.
- Any foreign objects in the waveguide will cause performance degradation and may damage the device.



www.sagemillimeter.com | 3043 Kashiwa Street, Torrance, CA 90505 Phone: 424-757-0168 | Fax: 424-757-0188 | Email: sales@sagemillimeter.com