

K Band Benchtop Amplifier, 18 to 26.5 GHz, 30 dB Gain, +30 dBm P_{1dB}

Description:

Model STB-1832733030-KFKF-S1 is a K band benchtop driver amplifier with a typical small signal gain of 30 dB and a nominal P_{1dB} of +30 dBm across the frequency range of 18 to 26.5 GHz. The power supply required is a single phase AC voltage in the range of 100 to 240 V_{AC}, which can be supplied by a wall outlet. The LED light helps to indicate the working status of the amplifier. The input and output port configurations are both female 2.92 mm connectors.



Features:

- Ultra-Broadband Coverage
- **Good Gain Flatness**

Applications:

- **Bench Top Power Amplification**
- Antenna Range
- **Power Boosting**

Electrical Specifications:

Parameter	Minimum	Typical	Maximum
Frequency	18 GHz		26.5 GHz
Gain		30 dB	
P _{1dB}		+30 dBm	
P _{sat}		+32 dBm	
Noise Figure		6.0 dB	
RF Input Damage Level			+20 dBm
Input Return Loss		10 dB	
Output Return Loss		10 dB	
Power Supply (AC Adapter Provided)	100 V _{AC}		240 V _{AC}
Specification Temperature		+25 °C	
Case Temperature	0 °C		+50 °C

Mechanical Specifications:

Item	Specification	
Input	2.92 mm (F)	
Output	2.92 mm (F)	
DC Bias	2.5 mm DC Jack (AC-to-DC power converter included)	
DC Bias Switch	Off-On Latching Switch with Indicator Light	
Enclosure Material	Extruded Aluminum	
Finish	Black Anodized	
Size	4.89" (W) x 5.00" (L) x 1.90" (H)	
Outline	TB-SC-2	

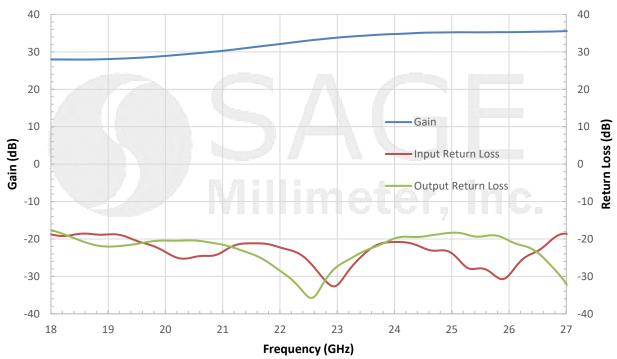


www.eravant.com | 501 Amapola Ave, Torrance, CA 90501 Phone: 424-757-0168 | Fax: 424-757-0188 | Email: support@eravant.com

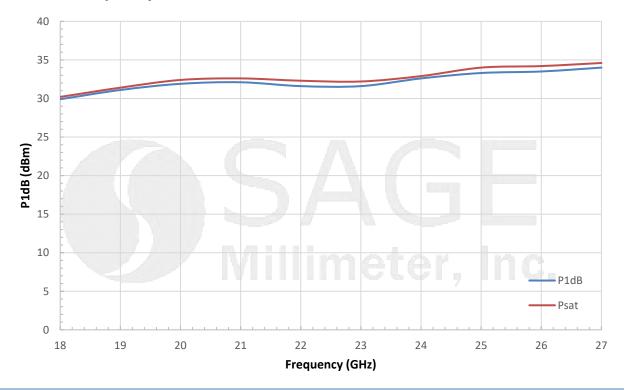


K Band Benchtop Amplifier, 18 to 26.5 GHz, 30 dB Gain, +30 dBm P_{1dB}

Gain and Return Loss vs. Frequency



P1dB vs. Frequency





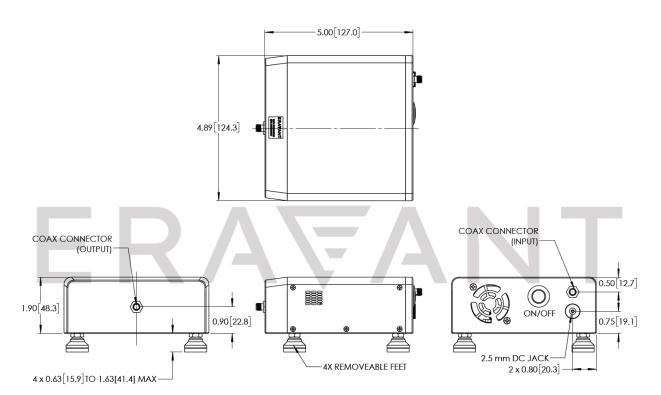
www.eravant.com | 501 Amapola Ave, Torrance, CA 90501 Phone: 424-757-0168 | Fax: 424-757-0188 | Email: support@eravant.com





K Band Benchtop Amplifier, 18 to 26.5 GHz, 30 dB Gain, +30 dBm P_{1dB}

Mechanical Outline: (Unless otherwise specified, all dimensions are in inches [millimeters])



Note:

- All data presented is collected from a sample lot. Actual data may vary unit to unit.
- All testing was performed under +25°C case temperature.
- AC-to-DC power converter with cord is included.
- Other mechanical configurations are available under different model numbers.
- Eravant reserves the right to change the information presented without notice.

Caution:

- Exceeding absolute maximum ratings shown will damage the device.
- The device is static sensitive. Always follow ESD rules when working with the device.
- The case temperature of the device shall never exceed +50°C. Use proper heatsink or fan if necessary.
- Proper torque, 8.0 ± 0.15 inch-pounds (0.92 ± 0.05 Nm), should be applied. Eravant torque wrench, model SCH-08008-S1, is highly recommended.





www.eravant.com | 501 Amapola Ave, Torrance, CA 90501 Phone: 424-757-0168 | Fax: 424-757-0188 | Email: support@eravant.com