

WR-12 Receiver, 76 to 81 GHz, 5 dB Noise Figure, 10 dB Gain

Description:

Model SSR-7930535010-12-SR1 is a WR-12 integrated receiver module for automotive radar applications. The receiver has a typical conversion gain of 10 dB with a typical Noise Figure of 5 dB in the frequency range of 76 to 81 GHz. The required LO power is +5 dBm between frequencies of 12.5 and 13.33 GHz. The RF receive port is WR-12 Waveguide with UG-387/U Flange while the LO and IF port is female SMA connectors. Other port configurations, are also available under different model numbers.



Features:

Applications:

- Good Gain Flatness and Noise Figure
- Built in x6 LO Multiplier
- Fully Integrated Module

• Automotive Radar

Electrical Specifications:

Parameter	Minimum	Typical	Maximum
RF Input Frequency	76 GHz		81 GHz
RF Input Power			-15 dBm
IF Output Frequency	DC		6 GHz
LO Frequency	12.5 GHz		13.33 GHz
LO Input Power		+5 dBm	+15 dBm
Conversion Gain		10 dB	
Noise Figure		5 dB	
Input P _{1dB}		-20 dBm	
Bias Voltage	+6 V _{DC}	+8 V _{DC}	+15 V _{DC}
Bias Current		180 mA	
Specification Temperature		+25 °C	
Operating Temperature	0 °C		+50 °C

Mechanical Specifications:

Item	Specification	
RF Port	WR-12 Waveguide with UG-387/U Flange	
LO Port	SMA (F)	
IF Port	SMA (F)	
Bias	Solder Pin	
Case Material	Aluminum	
Finish	Gold Plated	
Weight	2.0 Oz	
Size	1.10" (W) X 1.80" (L) X 0.50" (H)	
Outline	SR-SE-2	

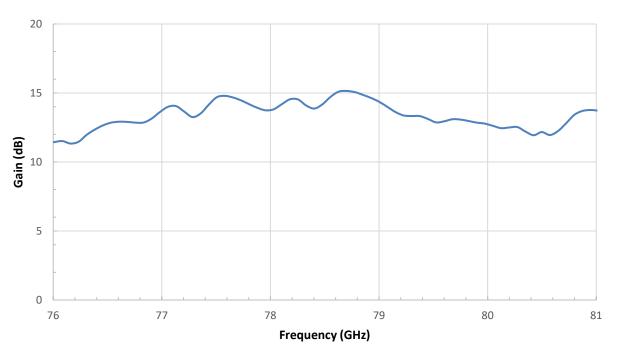
www.eravant.com | 501 Amapola Ave, Torrance, CA 90501 Phone: 424-757-0168 | Fax: 424-757-0188 | Email: support@eravant.com

Copyright © 2022 by Eravant

WR-12 Receiver, 76 to 81 GHz, 5 dB Noise Figure, 10 dB Gain

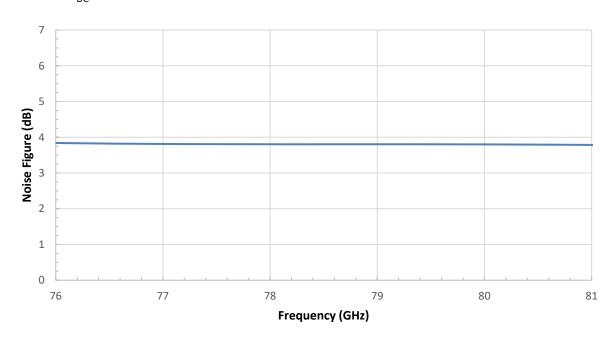
Gain vs. Frequency

Bias: +8 V_{DC}/195 mA



Noise Figure vs. Frequency

Bias: +8V_{DC}/195 mA

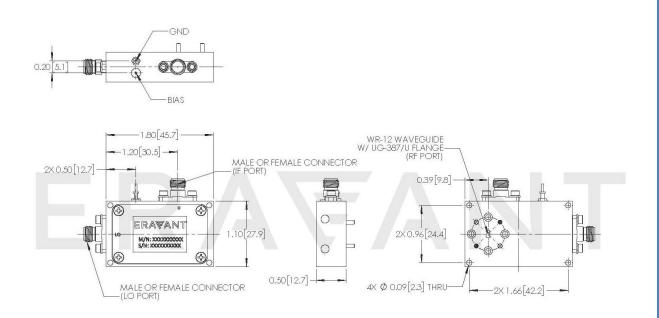


www.eravant.com | 501 Amapola Ave, Torrance, CA 90501 Phone: 424-757-0168 | Fax: 424-757-0188 | Email: support@eravant.com



WR-12 Receiver, 76 to 81 GHz, 5 dB Noise Figure, 10 dB Gain

Mechanical Outline: (Unless otherwise specified, all dimensions are in inches [millimeters])



Note:

- Eravant reserves the right to change the information presented without notice.
- Other mechanical configurations are available under different model numbers.

Caution:

- Exceeding absolute maximum ratings shown will damage the device.
- The device is static sensitive. Always follow ESD rules when working with the device.
- The case temperature of the device shall never exceed +50 °C. Use proper heatsink or fan if necessary.
- Proper torque, 8.0 ± 0.15 inch-pounds (0.90 ± 0.02 Nm), should be applied. **Eravant torque** wrench, model <u>SCH-08008-S1</u>, is highly recommended.



www.eravant.com | 501 Amapola Ave, Torrance, CA 90501 Phone: 424-757-0168 | Fax: 424-757-0188 | Email: support@eravant.com