

U-Band Wide Mechanical Tuning Bandwidth Gunn Oscillator, 44 to 56 GHz

Description:

Model SOF-1917-MI is a U-Band, wide mechanical tuning bandwidth Gunn oscillator that utilizes a high performance GaAs Gunn diode and proprietary cavity design to deliver +17 dBm typical power with low AM/FM noise and harmonic emissions. The oscillator has a center frequency of 50 GHz and a mechanical tuning range of ±6 GHz. Compared to its multiplier based counterparts, the Gunn oscillator is a lower cost alternative and a cleaner source. In addition, this model



features an integrated isolator to achieve a more stable performance. By adding a Gunn oscillator modulator/regulator and temperature heater, the performance of the oscillator can be enhanced even further.

Features:

- Low AM/FM Noise and Harmonics
- Broad Mechanical Tuning Bandwidth
- Micrometer Tuner
- Integrated Isolator

Applications:

- Test Sources
- Signal Generation
- Lab Test Setups

Electrical Specifications:

Parameter	Minimum	Typical	Maximum
Center Frequency	44 GHz	50 GHz	56 GHz
Mechanical Tuning Range		±6 GHz	
Output Power		+17 dBm	
Bias Voltage		+4.2 V _{DC}	+5.2 V _{DC}
Bias Current		700 mA	
Specification Temperature		+25 °C	
Case Temperature	0 °C		+50 °C

Mechanical Specifications:

Item	Specification	
RF Port	WR-19 Waveguide with UG-383/U-M Flange	
Bias Port	SMA (F)	
Mechanical Tuning	Micrometer	
Case Material	Aluminum	
Finish	Gold Plated	
Weight	9.5 Oz	
Outline	OM-MU-C-I	

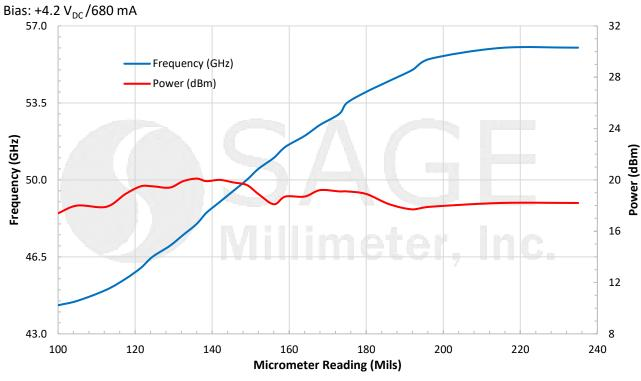


ESD

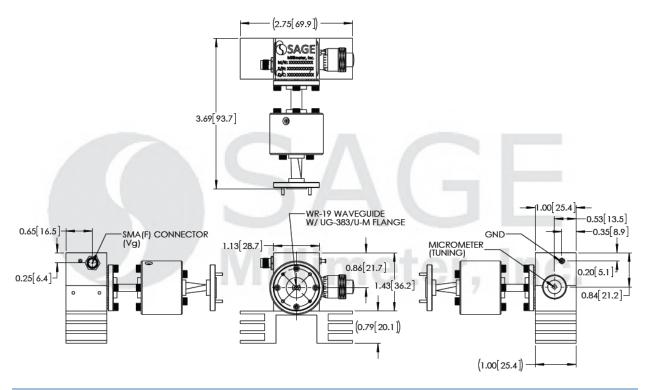
Rev. 1.1

U-Band Wide Mechanical Tuning Bandwidth Gunn Oscillator, 44 to 56 GHz

Frequency and Power Output vs. Micrometer Reading



Mechanical Outline: (Unless otherwise specified, all dimensions are in inches [millimeters])





www.sagemillimeter.com | 3043 Kashiwa Street, Torrance, CA 90505 Phone: 424-757-0168 | Fax: 424-757-0188 | Email: sales@sagemillimeter.com





U-Band Wide Mechanical Tuning Bandwidth Gunn Oscillator, 44 to 56 GHz

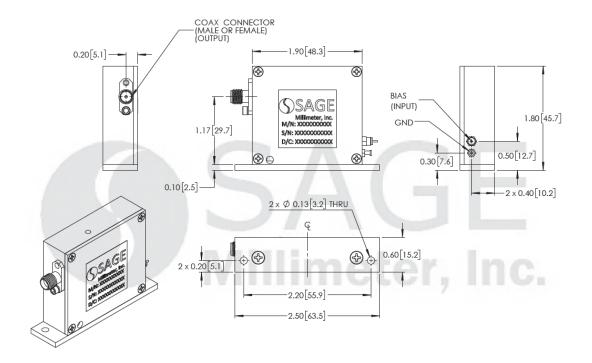
Note:

- All data presented is collected from a sample lot. It is for illustration only. Actual data varies unit to unit.
- The data given above was tested under case temperature +35 °C.
- Always set the micrometer reading to around **50 GHz** when turning on the oscillator to ensure the correct mode operation.
- SAGE Millimeter Gunn oscillator regulator, <u>model SOR-R3</u>, is highly recommended to prevent the Gunn oscillator damage due to possible over voltage and/or reverse bias. The outline of the regulator is shown in the appendix section below.
- SAGE Millimeter, Inc. reserves the right to change the information presented without notice.

Caution:

- Reversing polarity will destroy the device.
- Bias voltage should not exceed +5.2 Volts.
- The case temperature of the device should not exceed <u>+50 °C</u>. Use an additional heatsink or fan if necessary.
- When handling coax connectors, proper torque, 8.0 ± 0.4 inch-pounds (0.90 ± 0.02 Nm), should be applied. **SAGE Millimeter torque wrench, model SCH-08008-S1, is highly recommended.**
- Any foreign objects in the waveguide will destroy the device.

Appendix: Outline of Gunn Oscillator Regulator, Model SOR-R3







www.sagemillimeter.com | 3043 Kashiwa Street, Torrance, CA 90505 Phone: 424-757-0168 | Fax: 424-757-0188 | Email: sales@sagemillimeter.com