# SFQ-50375313-1515KF-N1-M

### **Description:**

**Model SFQ-50375313-1515KF-N1-M** is an V Band quadrature mixer that covers the frequency range of 50 to 75 GHz. The typical conversion loss of the quadrature mixer is 13 dB with an LO driving power of +16 dBm. Since the IF ports of the quadrature mixer are DC coupled, the mixer can be used as a phase detector. In addition, the mixer can be readily configured into an image rejection mixer or single sideband modulator by adding an IF quadrature coupler.

#### Features:

- Compact Package
- Low Conversion Loss
- High Port Isolations
- IF Port DC Coupled for Phase Detection

#### **Electrical Specifications:**

RoHS

Parameter	Minimum	Typical	Maximum
RF Frequency Range	50 GHz		75 GHz
LO Frequency Range	50 GHz		75 GHz
IF Frequency Range	DC		20 GHz
LO Pumping Power		+16 dBm	+20 dBm
Conversion Loss		13 dB	
I/Q Amplitude Unbalance		±1.0 dB	
I/Q Phase Unbalance		±15°	
RF Input P <sub>-1dB</sub>		0 dBm	
LO to RF Port Isolation	20 dB	30 dB	
LO to IF Port Isolation		35 dB	
RF to IF Port Isolation		30 dB	
Damage Power, Any Port			+ 25 dBm
Specification Temperature	B/L: LL: man	+25 °C	10 m
Operating Temperature	0 °C	eler. I	+50 °C

www.eravant.com | 501 Amapola Avenue, Torrance, CA 90501

Phone: 424-757-0168 | Fax: 424-757-0188 | Email: support@eravant.com



## **Applications:**

- IEEE 802.11.ad WiGig Systems
- Phase Detection
- Speed and Ranging Radar Systems
- Communication Systems



lillimeter, Ind

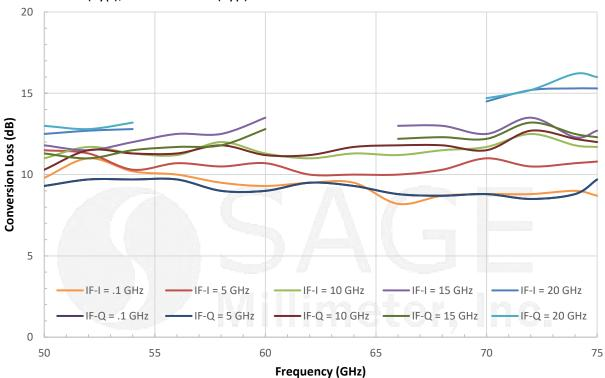


## V-Band Quadrature Mixer or Phase Detector, 50 to 75 GHz

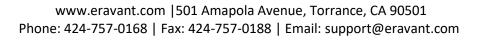
### Mechanical Specifications:

Specification		
WR-15 Waveguide with UG-385/U Anti-Cocking Flange		
WR-15 Waveguide with UG-385/U Anti-Cocking Flange		
K(F)		
K(F)		
Aluminum		
Gold Plated		
1.8 Oz		
1.25" (L) X 1.25" (W) X 0.88" (H)		
FQ-V1M-A		

#### **Typical Conversion Loss vs. Frequency**



RF= -20 dBm (Typ), LO= +16 dBm (Typ)



Rev 1.2

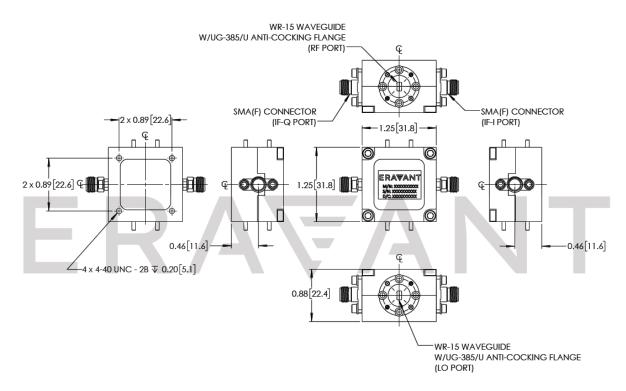
RoHS



# SFQ-50375313-1515KF-N1-M

# V-Band Quadrature Mixer or Phase Detector, 50 to 75 GHz

Mechanical Outline: (Unless otherwise specified, all dimensions are in inches [millimeters])



#### Note:

- All data presented is collected from a sample lot. Actual data may vary unit to unit.
- All testing was performed under +25 °C case temperature.
- The I/Q mixer can be configured as an image rejection mixer or used as an I/Q up-converter, single sideband modulator and phase detector.
- Other mechanical configurations are available under different model numbers.
- Eravant reserves the right to change the information presented without notice.

#### **Caution:**

- Exceeding absolute maximum ratings will damage the device.
- The mixer is a static sensitive device. Always follow ESD rules when working with the device.
- The IF ports are DC coupled. Use DC blocks if necessary. **Do not apply an external bias voltage** to the IF port.
- Proper torque, 8.0 ± 0.15 inch-pounds (0.92 ± 0.05 Nm), should be applied. Eravant torque wrench, model SCH-08008-S1, is highly recommended.
- Any foreign objects in the waveguide will cause performance degradation and possible device damage.



www.eravant.com |501 Amapola Avenue, Torrance, CA 90501 Phone: 424-757-0168 | Fax: 424-757-0188 | Email: support@eravant.com

