SFB-08-E2-WPC

F-Band Externally Biased Balanced Mixer

SFB-08-E2-WPC is an F-Band, externally biased balanced mixer. The mixer supports the waveguide band operation for RF frequency from 90 to 135 GHz and LO frequency from 90 to 140 GHz with an extremely broad IF output from DC to 40 GHz. The mixer offers a typical conversion loss of 15 dB. The externally biased mixer is used when high LO power is not available. Externally biased mixer works with low local oscillator (LO) power of +3 to +5 dBm when external bias of +5 V_{DC} is applied. As a trade-off, LO to RF isolation is lower compared to non-biased mixers.

Electrical Specifications:

Parameter	Minimum	Typical	Maximum
RF Frequency	90 GHz		135 GHz
LO Frequency	90 GHz		140 GHz
IF Frequency	DC		40 GHz
LO Pumping Power	+3 dBm	+5 dBm	+10 dBm
Conversion Loss		15 dB	
RF Input P _{1dB}		-10 dBm	
LO to RF Isolation		20 dB	
Combined Damage RF to LO Power			+13 dBm
External Bis Voltage		+5 V _{DC} / 1 mA	+5 V _{DC} / 5 mA
Specification Temperature		+25°C	
Operating Temperature	-40°C		+85°C

Mechanical Specifications:

Item	Specification
RF	WR-08 Waveguide with UG-387/U-M Anti-Cocking Flange
LO	WR-08 Waveguide with UG-387/U-M Anti-Cocking Flange
IF	K (F)
External Bias	SMA (F)
Case Material	Aluminum
Finish	Gold Plated
Weight	0.8 Oz
Outline	FB-EF-A-2

www.eravant.com | 424-757-0168 | support@eravant.com Copyright © 2024 by Eravant

FEAT	UR	ES	

ECCN EAR99

- Full Waveguide Band Coverage
- Low LO Power Requirement
- Low Conversion Loss
- IF Frequency up to 40 GHz

APPLICATIONS

- Radar Systems
- Communication Systems
- Test Equipment

SUPPLEMENTAL DETAILS

 LO to RF Isolation of Externally Biased Mixer



ERAVANT

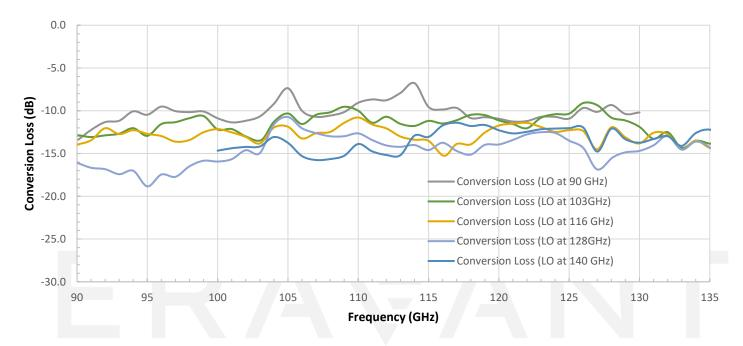


SFB-08-E2-WPC

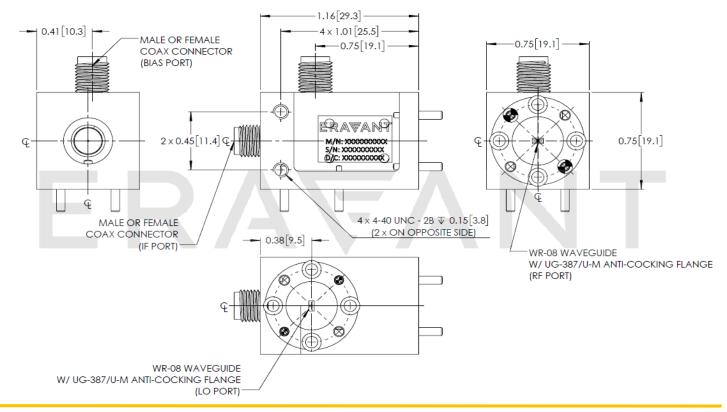
ERA₩ANT

Measured Conversion Loss vs. Frequency

LO: +5 dBm



Mechanical Outline: (Unless otherwise specified, all dimensions are in inches [millimeters])



www.eravant.com | 424-757-0168 | support@eravant.com Copyright © 2024 by Eravant

SFB-08-E2-WPC

ERA\ANT

NOTE:

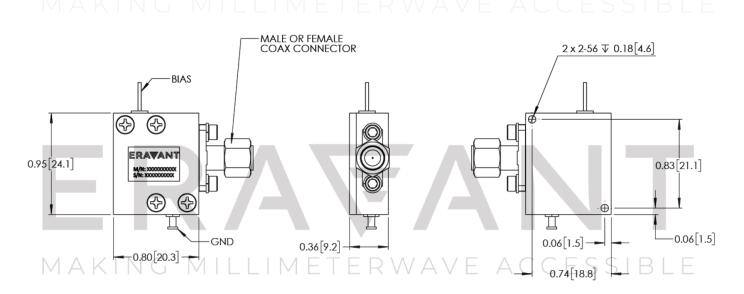
- The test data provided is collected from a sample lot. Actual data may vary slightly from unit to unit. All testing is performed under +25 °C room temperature.
- A DC block at IF port may be required when connecting to a device, such as an IF low noise amplifier or a base band mixer which input port is DC coupled.
- To protect mixer from accidental static discharge, overbias and/or reverse bias, it is highly recommended to use voltage regulator (M/N: SOR-05-SM-R1) with this mixer.
- When sufficient LO power is available, always use non-biased mixers to get optimum conversion loss and LO to RF isolation. Externally biased mixers should be used only if 13 dBm LO power is not available.
- Eravant reserves the right to change the information presented without notice.

CAUTION:

- Exceeding absolute maximum ratings shown will damage the device.
- The mixer is a small signal device. The typical RF input level should be at least 5 dB lower than input P-1dB.
- The device is static sensitive. Always follow ESD rules when working with the device.
- The IF port of the externally biased mixer is DC coupled. Due to the external bias, it has a small DC offset voltage (+0.7 VDC), which could upset the connecting device performance or even damage the device. Use a **DC block when** connecting to other devices.
- Never apply an external bias voltage to the IF port because the mixer will be damaged.
- Any foreign objects in the waveguide will cause performance degradation and may damage or destroy the unit.
- For 1.35 mm, 1.85 mm, 2.4 mm, 2.92 mm, and SMA connectors proper torque, 8.0 ± 0.15 inch-pounds (0.90 ± 0.02 Nm), should be applied. Eravant torque wrench model <u>SCH-08008-S1</u> is highly recommended.

Appendix: The Outline of Externally Biased Mixer Voltage Regulator (SOR-05-SM-R1).

Unless otherwise specified, all dimensions are in inches [millimeters]



MAKING MILLIMETERWAVE ACCESSIBLE