# SFA-453703416-15SF-S1

## V Band, X4 Active Frequency Multiplier, 45 to 70 GHz, +16 dBm

### **Description:**

**Model SFA-453703416-15SF-S1** is an active X4 frequency multiplier. The multiplier has an input frequency of 11.25 to 17.50 GHz with a typical input power of +5 dBm and an output frequency of 45 to 70 GHz. The typical output power is +16 dBm. The multiplier also has a typical harmonic suppression of -20 dBc. The DC power requirement for the multiplier is +8 V<sub>DC</sub>/600 mA. The input port configuration is a female SMA connector and the output is a WR-15 waveguide



with a UG-385/U flange. Other port configurations are available under different model numbers.

### **Features:**

- Broadband Coverage
- High Output Power
- Low Harmonic Emission

### **Applications:**

- Frequency Extenders
- Source Modules
- Communication Systems

<b>Electrical Specific</b>	cations:
----------------------------	----------

Parameter	Minimum	Typical	Maximum
Input Frequency	11.25 GHz		17.50 GHz
Input Power		+5 dBm	+20 dBm
Output Frequency	45.0 GHz		70.0 GHz
Output Power		+16 dBm	
Harmonic Suppression		-20 dBc	
Spurious		-60 dB	
Port Return Loss		10 dB	
DC Voltage	+6 V <sub>DC</sub>	+8 V <sub>DC</sub>	+15 V <sub>DC</sub>
DC Supply Current	A CONTRACTOR OF THE OWNER	600 mA	
Specification Temperature		+25°C	
Operating Temperature	0°C		+50°C

## Mechanical Specifications:

ltem	Specification
Input	SMA (F)
Output	WR-15 Waveguide with UG-385/U Flange
Bias	Solder Pin
Case Material	Aluminum
Finish	Gold Plated
Weight	1.4 Oz
Size	1.10" (W) X 1.80" (L) X 0.50" (H)
Outline	FA-SV-1-1.8



www.eravant.com | 501 Amapola Avenue, Torrance, CA 90501 Phone: 424-757-0168 | Fax: 424-757-0188 | Email: support@eravant.com

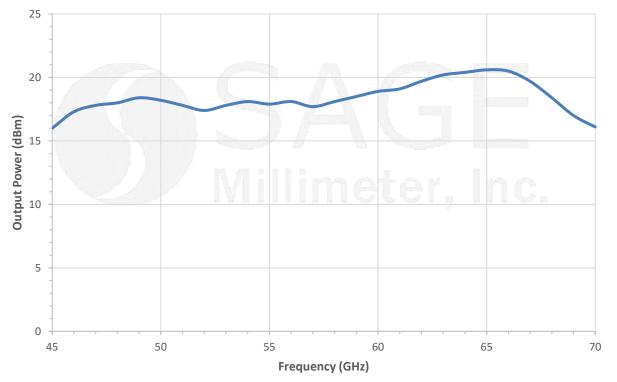


# SFA-453703416-15SF-S1

## V Band, X4 Active Frequency Multiplier, 45 to 70 GHz, +16 dBm

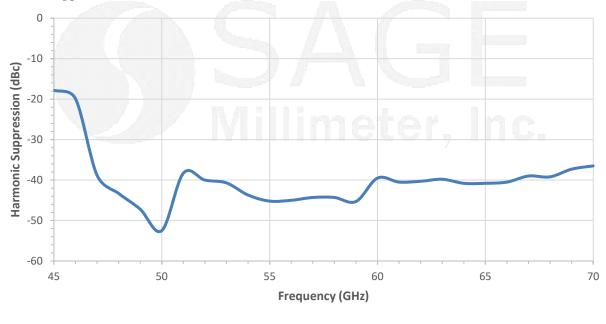
Typical Output Power vs. Frequency

Bias:  $+8V_{DC}/600$ mA; Input Power = +5 dBm





Bias: +8V<sub>DC</sub>/600mA; Input Power = +5 dBm

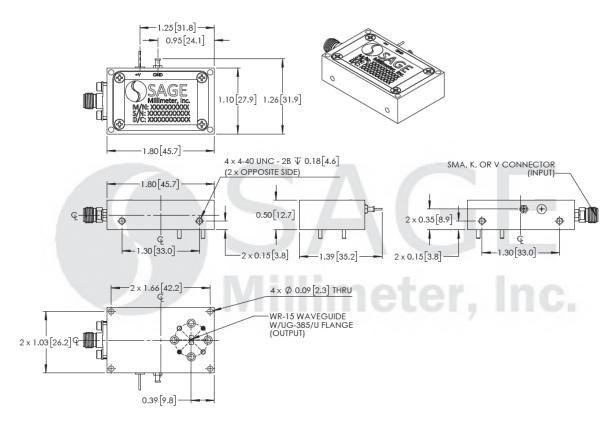


RoHS

www.eravant.com | 501 Amapola Avenue, Torrance, CA 90501 Phone: 424-757-0168 | Fax: 424-757-0188 | Email: support@eravant.com

## V Band, X4 Active Frequency Multiplier, 45 to 70 GHz, +16 dBm

Mechanical Outline: (Unless otherwise specified, all dimensions are in inches [millimeters])



Note:

- All data presented is collected from a sample lot. Actual data may vary unit to unit, slightly.
- All testing was performed under +25 °C case temperature.
- Eravant reserves the right to change the information presented without notice.
- Other mechanical configurations are available under different model numbers.

#### **Caution:**

- Exceeding absolute maximum ratings shown will damage the device.
- The device is static sensitive. Always follow ESD rules when working with the device.
- The case temperature of the device shall never exceed +50 °C. Use proper heatsink or fan if necessary.
- Any foreign objects in the waveguide will cause performance degradation and may damage the device.
- Proper torque, 8.0 ± 0.15 inch-pounds (0.90 ± 0.02 Nm), should be applied. Eravant torque wrench, model SCH-08008-S1, is highly recommended.



www.eravant.com | 501 Amapola Avenue, Torrance, CA 90501 Phone: 424-757-0168 | Fax: 424-757-0188 | Email: support@eravant.com

