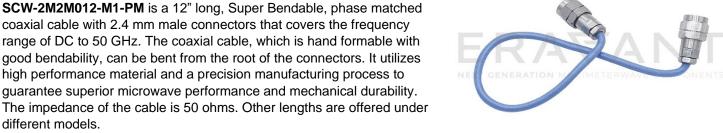
SCW-2M2M012-M1-PM

Bendable, 12", Phase Matched

high performance material and a precision manufacturing process to guarantee superior microwave performance and mechanical durability. The impedance of the cable is 50 ohms. Other lengths are offered under

2.4 mm (M) to 2.4 mm (M) Coaxial Cable, Super

coaxial cable with 2.4 mm male connectors that covers the frequency



Electrical Specifications:

different models.

Parameter	Minimum	Typical	Maximum
Frequency Range	DC		50 GHz
Insertion Loss @ 18 GHz		< 1.1 dB	
Insertion Loss @ 26.5 GHz		< 1.5 dB	
Insertion Loss @ 40 GHz		< 1.9 dB	
Insertion Loss @ 50 GHz		< 2.1 dB	
Return Loss @ 50 GHz		16 dB	
Impedance		50 Ω	
Phase Match (Unit to Unit)		± 10°	
Breakdown Voltage			500 V
Radiation Shielding		90 dB	
Velocity Factor		76%	
Power Handling @ 50s GHz			13 W (CW)
Specification Temperature		+25 °C	
Operating Temperature	-40 °C		+85 °C

ECCN EAR99

FEATURES

- High Return Loss •
- Low Insertion Loss
- Hand-Formable
- Good Bendability
- Bendable from the Root of Connectors

APPLICATIONS

- Test Lab
- Sub-Assemblies
- System Integration •

SUPPLEMENTAL DETAILS



ERAWANT

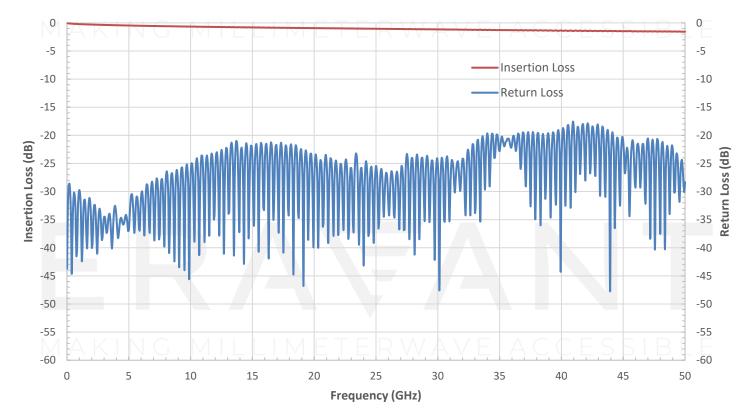
SCW-2M2M012-M1-PM

ERA\ANT

Mechanical Specifications:

Item	Specification
Connectors	2.4 mm Male
Connector Contact Material	Beryllium Copper, Gold Plated
Connector Material	Passivated Stainless Steel
Connector Dielectric	PEI
Cable Dielectric	PTFE
Cable Jacket	FEP
Minimum Bending Radius	0.417"
Cable Outer Diameter	0.104"
Length	12"
Outline	CW-22-M8

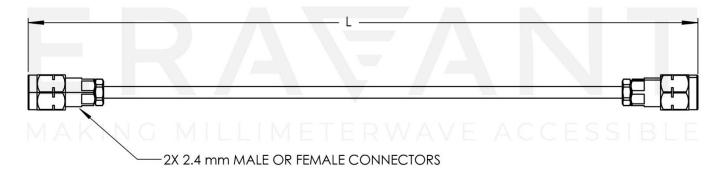
Typical Performance vs. Frequency



SCW-2M2M012-M1-PM

ERA\ANT

Mechanical Outline: (Unless otherwise specified, all dimensions are in inches [millimeters])



NOTE:

LENGTH "L" IS CUSTOMIZABLE

NOTE:

- Length "L" can be customizable.
- All data presented is collected from a sample lot. Actual data may vary slightly from unit to unit.
- All testing is performed under +25 °C case temperature.
- Eravant reserves the right to change the information presented without notice.

CAUTION:

- Bending the cable sharply will either cause damage or degrade the performance of the cable.
- Proper torque should be applied: 8.0 ± 0.15 inch-pounds (0.90 ± 0.02 Nm). Torque wrench model <u>SCH-08008-S1</u> is highly recommended.

MAKING MILLIMETERWAVE ACCESSIBLE