

# Coaxial Directional Coupler, 6 to 50 GHz, 20 dB Coupling Level

### **Description:**

SCD-0635032010-2F-SA is a 20 dB coaxial directional coupler that covers the frequency range of 6 to 50 GHz. The nominal insertion loss of the coupler is 2.3 dB and the coupling ripple is ±1.2 dB. The directivity of the coupler is 10 dB. The RF connectors of the coupler are 2.4 mm female connectors. The power handling of the coupler is 50 watts maximum. Other configurations, such as different



connectors for input and output, coupling levels and mechanical configuration are available under different model numbers.

### **Features:**

- Low Insertion Loss
- Flat Coupling Level

## **Applications:**

- Test Labs
- Instrumentations
- Sub-assemblies

## **Electrical Specifications:**

Parameter	Minimum	Typical	Maximum
Frequency	6 GHz		50 GHz
Insertion Loss		2.3 dB	95
Coupling		20 dB	
Coupling Flatness	- / N	± 1.2 dB	
Directivity	A American	10 dB	
Port Return Loss		10 dB	
Impedance		50 Ω	
Power Handling	/I:III:	ada a l	50 W (CW)
Specification Temperature	VIIIIIII	+25 °C	HC.
Operating Temperature	-40 °C	7	+80 °C

## **Mechanical Specifications:**

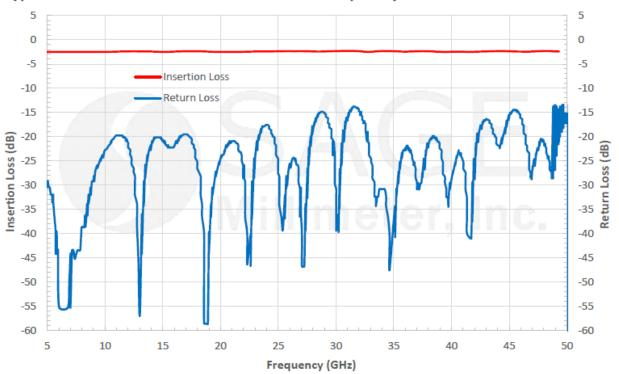
Item	Specification
RF Ports	2.4 mm Female
Case Material	Aluminum
Finishing	Black Painted
Weight	0.9 Oz
Outline	CD-2S-SR2



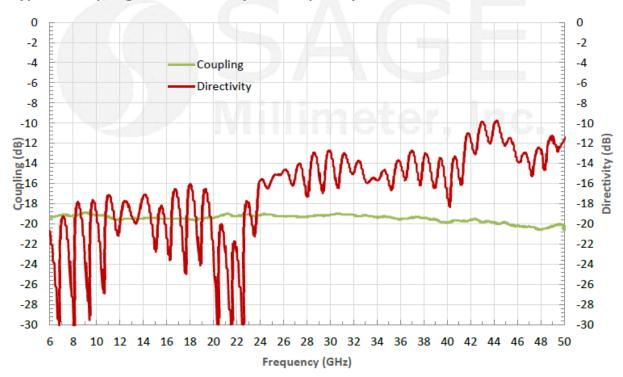
www.eravant.com | 501 Amapola Avenue, Torrance, CA 90501 Phone: 424-757-0168 | Fax: 424-757-0188 | Email: support@eravant.com

# Coaxial Directional Coupler, 6 to 50 GHz, 20 dB Coupling Level

## Typical Insertion Loss and Return Loss vs. Frequency

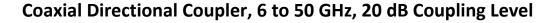


## Typical Coupling and Directivity vs. Frequency

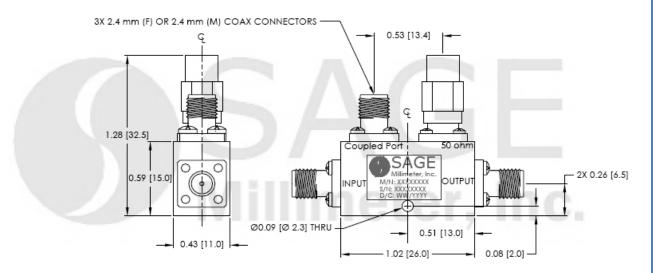




www.eravant.com | 501 Amapola Avenue, Torrance, CA 90501 Phone: 424-757-0168 | Fax: 424-757-0188 | Email: support@eravant.com



**Mechanical Outline:** (Unless otherwise specified, all dimensions are in inches [millimeters])



#### Note:

- All data presented is collected from a sample lot. Actual data may vary unit to unit, slightly.
- All testing was performed under +25 °C case temperature.
- Eravant reserves the right to change the information presented without notice.

#### Caution:

• Proper torque,  $8.0 \pm 0.15$  inch-pounds ( $0.90 \pm 0.02$  Nm) shall be used. **Eravant torque wrench** with model number <u>SCH-08008-S1</u> is highly recommended.





www.eravant.com | 501 Amapola Avenue, Torrance, CA 90501 Phone: 424-757-0168 | Fax: 424-757-0188 | Email: support@eravant.com