# SBP-4735133026-VFVF-S1

## Coaxial Power Amplifier, 47 to 52 GHz, 30 dB Gain, +26 dBm P<sub>1db</sub>

### **Description:**

**Model SBP-4735133026-VFVF-S1** is designed and manufactured for Starlink applications. This product is a power amplifier with a typical small signal gain of 30 dB and a nominal  $P_{1dB}$  of +26 dBm in the frequency range of 47 to 52 GHz. The DC power requirement for the amplifier is +8  $V_{DC}$ /1850 mA. The input and output ports are both female V connectors. Other port configurations, such as inline and right-angle waveguides, are also available under different model numbers.



- Broadband Performance
- High Output Power
- High Gain



Applications:



- Starlink
- Radar Systems
- 5G Systems

Electrical	Specifications:
------------	-----------------

Parameter	Minimum	Typical	Maximum
Frequency	47 GHz		52 GHz
Gain		30 dB	
P <sub>1dB</sub>		+26 dBm	
P <sub>SAT</sub>		+27 dBm	
P <sub>in</sub>			-3 dBm
Input Return Loss		10 dB	
Output Return Loss		10 dB	
DC Voltage	+6 V <sub>DC</sub>	+8 V <sub>DC</sub>	+12 V <sub>DC</sub>
DC Supply Current		1850 mA	
Specification Temperature		+25 °C	
Operating Temperature	0 °C		+50 °C

### **Mechanical Specifications:**

ltem	Specification	
Input Port	V(F)	
Output Port	V(F)	
Bias	Solder Pin	
Case Material	Aluminum	
Finish	Gold Plated	
Weight	1.3 Oz	
Size	1.20" (W) 1.20" (L) X 0.50" (H)	
Outline	BG-SC-1	



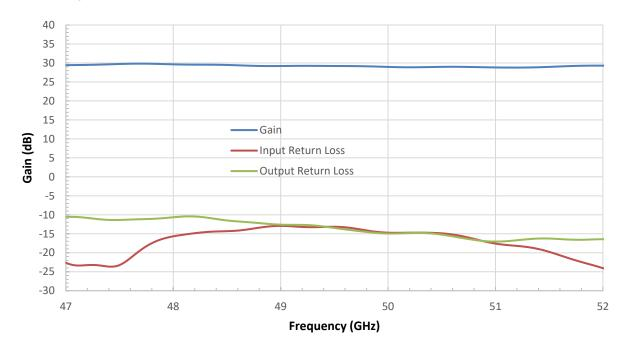
www.eravant.com | 501 Amapola Ave, Torrance, CA 90501 Phone: 424-757-0168 | Fax: 424-757-0188 | Email: support@eravant.com



# SBP-4735133026-VFVF-S1

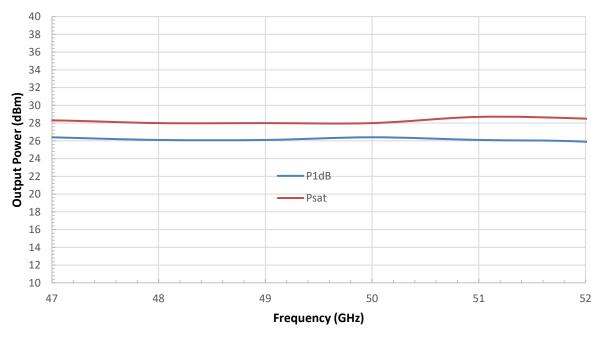
## Gain and Return Loss vs. Frequency

Bias: +8 V<sub>DC</sub>/1,840 mA



**Output Power vs. Frequency** 

Bias: +8 V<sub>DC</sub>/1,840 mA RFsat: +8Vdc/2.900 mA

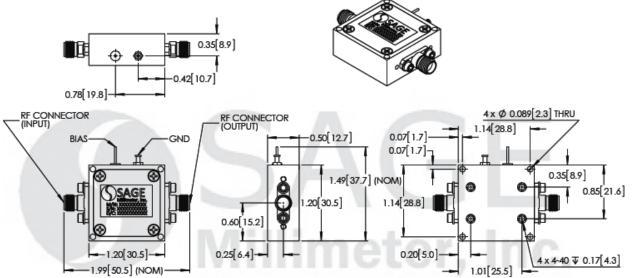




www.eravant.com | 501 Amapola Ave, Torrance, CA 90501 Phone: 424-757-0168 | Fax: 424-757-0188 | Email: support@eravant.com Rev 1.0

## Coaxial Power Amplifier, 47 to 52 GHz, 30 dB Gain, +26 dBm P<sub>1db</sub>

Mechanical Outline: (Unless otherwise specified, all dimensions are in inches [millimeters])



#### Note:

- All data presented is collected from a sample lot. Actual data may vary unit to unit.
- All testing was performed under +25°C case temperature.
- Eravant reserves the right to change the information presented without notice.
- Other mechanical configurations are available under different model numbers.

#### Caution:

- Exceeding absolute maximum ratings shown will damage the device.
- The device is static sensitive. Always follow ESD rules when working with the device.
- The case temperature of the device shall never exceed +50°C. Use proper heatsink or fan if necessary.
- Proper torque, 8.0 ± 0.15 inch-pounds (0.90 ± 0.02 Nm), should be applied. Eravant torque wrench, model SCH-08008-S1, is highly recommended.





www.eravant.com | 501 Amapola Ave, Torrance, CA 90501 Phone: 424-757-0168 | Fax: 424-757-0188 | Email: support@eravant.com

