

V-Band Power Amplifier, 35 to 70 GHz, 35 dB Gain, +20 dBm P_{1dB}

Description:

Model SBP-3537033520-VFVF-S1 is a power amplifier with a typical small signal gain of 35 dB and a nominal P_{1dB} of +20 dBm across the frequency range of 35 to 70 GHz. The DC power requirement for the amplifier is $+8 \text{ V}_{DC}/900$ mA. The input and output ports are both female V connectors. Other port configurations, such as inline and right-angle waveguides, are also available under different model numbers.



Features:

- **Broadband Performance**
- **High Output Power**
- High Gain

Applications:

- IEEE 802.11.ad WiGig
- Radar Systems
- **Communication Systems**
- **Test Equipment**

Electrical Specifications:

Parameter	Minimum	Typical	Maximum
Frequency	35 GHz		70 GHz
Gain		35 dB	
P_{1dB}		+20 dBm	
P _{sat}		+22 dBm	
P _{in}			-3 dBm
Input Return Loss		10 dB	
Output Return Loss		10 dB	
DC Voltage	+6 V _{DC}	+8 V _{DC}	+15 V _{DC}
DC Supply Current		900 mA	1
Specification Temperature		+25 °C	
Operating Temperature	0 °C		+50 °C

Mechanical Specifications:

Item	Specification	
Input Port	V(F)	
Output Port	V(F)	
Bias	Solder Pin	
Case Material	Aluminum	
Finish	Gold Plated	
Weight	1.3 Oz	
Size	1.20" (W) 1.20" (L) X 0.50" (H)	
Outline	BG-SC-1	



Copyright © 2021 by Eravant

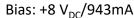
www.eravant.com | 501 Amapola Ave, Torrance, CA 90501 Phone: 424-757-0168 | Fax: 424-757-0188 | Email: sales@eravant.com

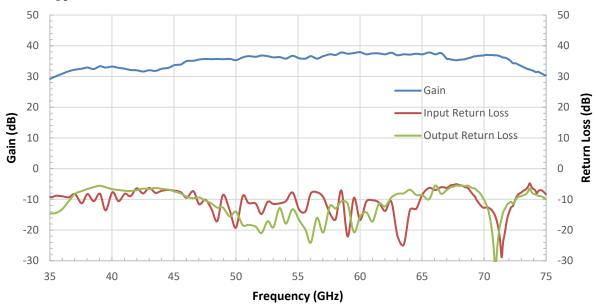


SAGE Millimeter, Inc.

V-Band Power Amplifier, 35 to 70 GHz, 35 dB Gain, +20 dBm P_{1dB}

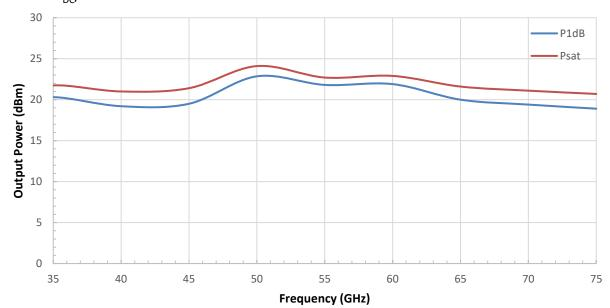
Gain and Return Loss vs. Frequency





Output Power vs. Frequency

Bias: $+8 V_{DC}/1.3A$





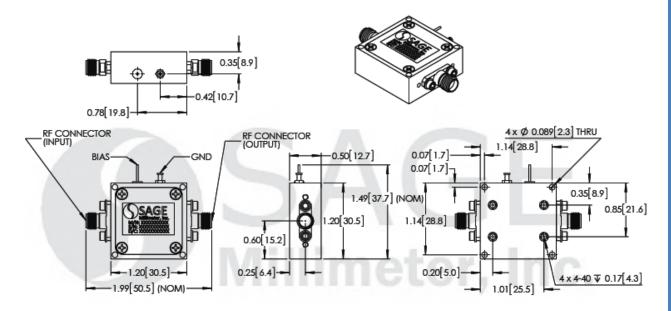
ESD

www.eravant.com | 501 Amapola Ave, Torrance, CA 90501 Phone: 424-757-0168 | Fax: 424-757-0188 | Email: sales@eravant.com



V-Band Power Amplifier, 35 to 70 GHz, 35 dB Gain, +20 dBm P_{1dB}

Mechanical Outline: (Unless otherwise specified, all dimensions are in inches [millimeters])



Note:

- All data presented is collected from a sample lot. Actual data may vary unit to unit.
- All testing was performed under +25 °C case temperature.
- Eravant reserves the right to change the information presented without notice.
- Other mechanical configurations are available under different model numbers.

Caution:

- Exceeding absolute maximum ratings shown will damage the device.
- The device is static sensitive. Always follow ESD rules when working with the device.
- The case temperature of the device shall never exceed +50 °C. Use proper heatsink or fan if necessary.
- Proper torque, 8.0 ± 0.4 inch-pounds (0.90 ± 0.02 Nm), should be applied. **SAGE Millimeter** torque wrench, model SCH-08008-S1, is highly recommended.







www.eravant.com | 501 Amapola Ave, Torrance, CA 90501 Phone: 424-757-0168 | Fax: 424-757-0188 | Email: sales@eravant.com