

Linear to Circular Polarizer, Ka Band, 32 to 38 GHz, Ø 0.250"

Description:

Model SAS-353-25028-F1-WPC is a Ka band, linear to circular polarizer that operates at 35 GHz with a ±2.6 GHz bandwidth. The polarizer offers a typical insertion loss of 0.3 dB, a typical axial ratio of 1.1, and a typical return loss of 20 dB. The polarizer is fixed and can be used for either right-handed or left-handed polarization based on the direction of the input signal. The polarizer is often combined with Eravant's rectangular to circular waveguide transition (SWT-28250-SB) and WR-28 conical horn antenna (SAC-2309-250-S2) for various system applications.



Features:

Applications:

- Circular Waveguide Interface
- Low Insertion Loss
- Good Axial Ratio
- LHCP or RHCP

- Antenna Ranges
- Waveguide polarization selection
- Radar Systems
- Communication Systems

Electrical Specifications:

Parameter	Minimum	Typical	Maximum
Frequency*	32.4 GHz	35 GHz	37.6 GHz
Insertion Loss		0.3 dB	
Axial Ratio		1.1	
Return Loss	- / N	20 dB	100
Specification Temperature		+25 °C	
Operating Temperature	-40 °C		+85 °C

^{*}Note: Actual frequency can be extended to cover 32 to 38 GHz.

Mechanical Specifications:

Item	Specification	
Waveguide	0.25" Dia Circular Waveguide with UG-599/U-M Flange	
Body Material	Aluminum	
Finish	Gold Plated	
Weight	0.6 Oz	
Insertion Length	2"	
Outline	AS-FAB-250	

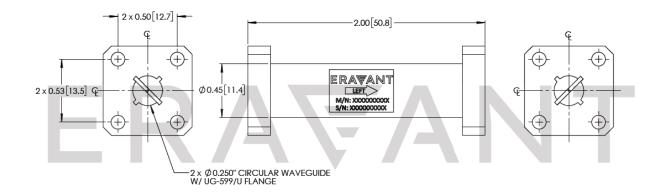


www.eravant.com | 501 Amapola Ave, Torrance, CA 90501 Phone: 424-757-0168 | Fax: 424-757-0188 | Email: support@eravant.com

Copyright © 2021 by Eravant



Mechanical Outline: (Unless otherwise specified, all dimensions are in inches [millimeters])



Note:

- The Polarizer is offered as LHCP. However, it can be used as RHCP by reversing the input and output ports.
- Eravant reserves the right to change the information presented without notice.

Caution:

 Foreign objects in the waveguide will affect the polarizer performance and may damage the polarizer.





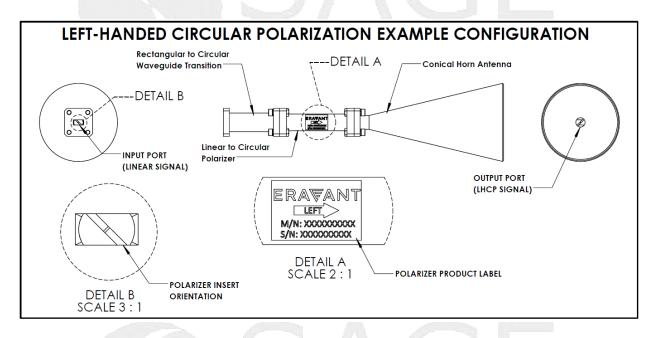
www.eravant.com | 501 Amapola Ave, Torrance, CA 90501 Phone: 424-757-0168 | Fax: 424-757-0188 | Email: support@eravant.com

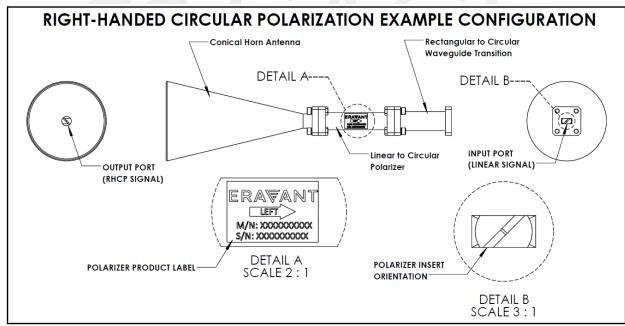


Linear to Circular Polarizer, Ka Band, 32 to 38 GHz, Ø 0.250"

LHCP and RHCP Polarization Configuration Notes and Diagram:

- The polarizer's product label indicates the direction of Left-Handed Circular Polarization (LHCP).
- An example configuration diagram is provided below. The diagram indicates the input and output ports and the orientation in which the polarizer is to be attached to the rest of the components to obtain a LHCP signal at the output port.
- The polarizer can be configured to obtain a **Right-Handed Circular Polarized (RHCP)** signal at the output port by reversing the input and output ports as shown in the second diagram.







www.eravant.com | 501 Amapola Ave, Torrance, CA 90501 Phone: 424-757-0168 | Fax: 424-757-0188 | Email: support@eravant.com

Copyright © 2021 by Eravant