Linear to Circular Polarizer, D Band, 129 to 159 GHz, 0.075" Diameter

Description:

Model SAS-144-07506-F1-2 is a D band, linear to circular polarizer that operates at 144 GHz with a ±15 GHz bandwidth. The polarizer offers a typical insertion loss of 1.5 dB, an axial ratio of 1.15, and a return loss of 20 dB, respectively. The polarizer is fixed and can be used for either right-handed or left-handed polarization depending on the direction of the input signal. The polarizer is often combined with



Eravant's rectangular to circular waveguide transition (SWT-06075-SB) and WR-06 conical horn antenna (SAC-2309-075-S2) for various system applications.

Features:

- Circular Waveguide Interface
- Low Insertion Loss
- Good Axial Ratio
- LHCP or RHCP

Applications:

- Antenna Ranges
- Waveguide polarization selection
- Radar Systems
- Communication Systems

Electrical Specifications:

Parameter	Minimum	Typical	Maximum
Frequency	129 GHz	144 GHz	159 GHz
Insertion Loss		1.5 dB	
Axial Ratio		1.15	
Return Loss		20 dB	
Specification Temperature		+25 °C	
Operating Temperature	-40 °C		+85 °C

Mechanical Specifications:

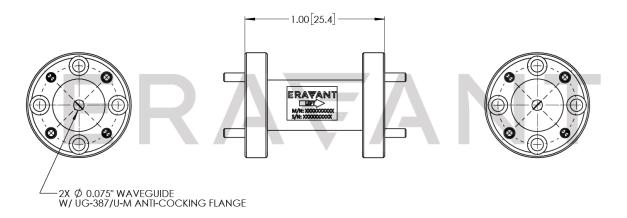
Item	Specification
RF Ports	Ø 0.075" Circular Waveguide with UG-387/U-M Anti-Cocking Flange
Body Material	Brass
Finish	Gold Plated
Weight	0.8 Oz
Insertion Length	1"
Outline	AS-FDB-075-A



www.eravant.com | 501 Amapola Ave, Torrance, CA 90501 Phone: 424-757-0168 | Fax: 424-757-0188 | Email: support@eravant.com

Linear to Circular Polarizer, D Band, 129 to 159 GHz, 0.075" Diameter

Mechanical Outline: (Unless otherwise specified, all dimensions are in inches [millimeters])



Note:

- The Polarizer is offered as LHCP. However, it can be used as RHCP by reversing the input and output ports.
- Eravant reserves the right to change the information presented without notice.

Caution:

 Any foreign objects in the waveguide will cause performance degradation and possible device damage.



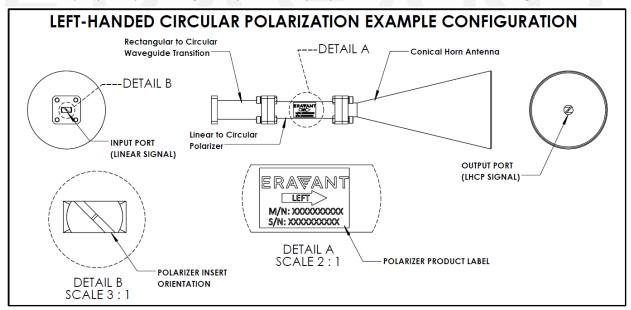


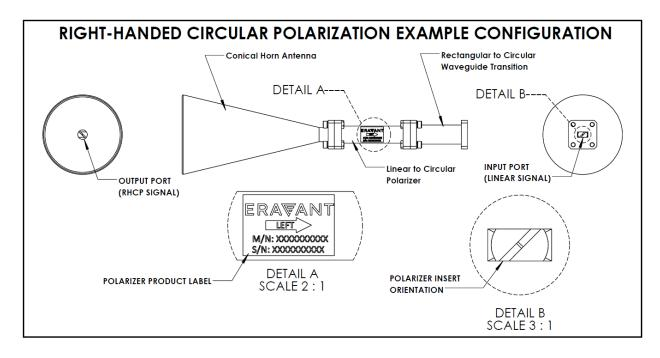
www.eravant.com | 501 Amapola Ave, Torrance, CA 90501 Phone: 424-757-0168 | Fax: 424-757-0188 | Email: support@eravant.com

Linear to Circular Polarizer, D Band, 129 to 159 GHz, 0.075" Diameter

LHCP and RHCP Polarization Configuration Notes and Diagram:

- The polarizer's product label indicates the direction of **Left-Handed Circular Polarization (LHCP)**.
- An example configuration diagram is provided below. The diagram indicates the input and output ports and the orientation in which the polarizer is to be attached to the rest of the components to obtain a **LHCP** signal at the output port.
- The polarizer can be configured to obtain a **Right-Handed Circular Polarized (RHCP)** signal at the output port by reversing the input and output ports as shown in the second diagram.







www.eravant.com | 501 Amapola Ave, Torrance, CA 90501 Phone: 424-757-0168 | Fax: 424-757-0188 | Email: support@eravant.com